# Earth<sup>®</sup> Luxe Two-Handle High-Arc Bathroom Faucet

N-2HHA-LF12-CH-50-US N-2HHA-LF12-BN-50-US N-2HHA-LF12-MB-50-US

# **OVERVIEW**

Niagara Conservation's Earth<sup>®</sup> Luxe Two-Handle Bathroom Faucet offers a striking design to match any decor as well as, effortless installation, quality components, and WaterSense certification for performance-driven savings. This elegant faucet creates more room for filling cups and washing hands while utilizing ceramic disc valves and sculpted metal levers for smooth, drip-free water control. Enjoy speedy installation and tool-free mounting with the unit's quick connects and included braided nylon supply lines. The Earth<sup>®</sup> Luxe Two-Handle Bathroom Faucet is the easy choice for beautifully saving up to 45% more water (and the energy used to heat it) than standard bathroom faucets.

# **FEATURES**

- Save 45% More Water Without Sacrificing Performance\* WaterSense-certified to comfortably and conveniently reduce water and energy use.
- **Quick and Easy Installation** Tool-free quick connect mounting and included braided nylon supply lines.
- Smooth and Precise Water Controls Generously sized metal lever and durable ceramic disc valves deliver silky, drip-free operation.
- Long Lasting Drain Assembly Hybrid pop-up drain with metal components ensures sink basin remains watertight.
- Limited Lifetime Warranty Free repair or replacement of manufacturing defects for product's lifespan (restrictions apply).



### **SPECIFICATIONS**

MODEL #	DESCRIPTION	BODY TYPE	FINISH
N-2HHA-LF12-CH-50-US	Bathroom Faucet	High-Arc, Two-Handle	Chrome
N-2HHA-LF12-BN-50-US	Bathroom Faucet	High-Arc, Two-Handle	Brushed Nickel
N-2HHA-LF12-MB-50-US	Bathroom Faucet	High-Arc, Two-Handle	Matte Black

\*Niagara Conservation flow rate (1.2 GPM) vs. federal standard maximum flow rate (2.2 GPM) for lavatory faucets













1701 Charleston Regional Parkway, Suite A Charleston, SC 29492 (843) 971-1414 www.amconservation.com

# Earth<sup>®</sup> Luxe Two-Handle High-Arc Bathroom Faucet



Quality And Style Meets Efficiency<sup>™</sup>

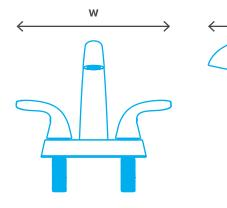
N-2HHA-LF12-CH-50-US N-2HHA-LF12-BN-50-US N-2HHA-LF12-MB-50-US

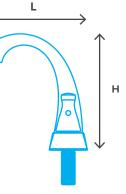
# **SPECIFICATIONS**

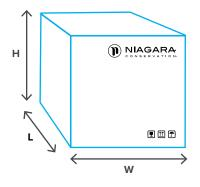
MODEL #	INSTALLATION	FLOW RATE	SUPPLY LINES INCLUDED	CARTRIDGE TYPE	TOOL-FREE QUICK CONNECT INCLUDED
N-2HHA-LF12-CH-50-US	4" center set for 3-hole installation	1.2 GPM*	Yes, 30" braided nylon	Ceramic	Yes
N-2HHA-LF12-BN-50-US	4" center set for 3-hole installation	1.2 GPM*	Yes, 30" braided nylon	Ceramic	Yes
N-2HHA-LF12-MB-50-US	4" center set for 3-hole installation	1.2 GPM*	Yes, 30" braided nylon	Ceramic	Yes

\*Max Flow Rate: 1.2 gpm @ 60psi, 4.5 L/min @414 kPa

### DIMENSIONS







#### PRODUCT

MODEL #	L	w	н
N-2HHA-LF12-CH-50-US	6.2"	9.0"	6.8"
N-2HHA-LF12-BN-50-US	6.2"	9.0"	6.8"
N-2HHA-LF12-MB-50-US	6.2"	9.0"	6.8"

MODEL #	L	w	н		GROSS WT.
N-2HHA-LF12-CH-50-US	14.0"	13.3"	14.3"	6	24.3 lbs
N-2HHA-LF12-BN-50-US	14.0"	13.3"	14.3"	6	24.3 lbs
N-2HHA-LF12-MB-50-US	14.0"	13.3"	14.3"	6	24.3 lbs

### LIMITED LIFETIME WARRANTY



AM Conservation warrants that this product is free from defects in material and workmanship for the lifetime of the product from the date of the first purchase or the original distribution of the product under an energy conservation program, subject to the proper installation and/or use of the product. For full standard limited product warranty, please visit amconservation.com/warranties.

CASE

For warranty claims, please contact: customercare@amconservation.com

To learn more, please visit: www.amconservation.com